Lysaght Trimdek®

Subtle square fluted steel cladding





- Strong, durable, versatile roof and wall cladding available in long lengths so one sheet may be used from ridge to gutter without end laps
- The fluting in the pans provides strength and long spanning capabilities
- The strength, spanning ability, lightness and rigidity of LYSAGHT TRIMDEK profile permits wide support spacings to be used with safety
- Long, straight lengths of LYSAGHT TRIMDEK can be lowered into place and easily aligned



Lysaght Trimdek®

LYSAGHT TRIMDEK® is a subtle square-fluted steel cladding, available in long lengths, so on most jobs you can have one sheet from ridge to gutter without end laps.

LYSAGHT TRIMDEK is made of high strength steel and despite its lightness, provides excellent spanning capacity and remarkable recovery after deformation.

The strength, spanning ability, lightness and rigidity of LYSAGHT TRIMDEK permits wide support spacings to be used with safety.

Simple, low-cost fixing

Long, straight lengths of LYSAGHT TRIMDEK can be lowered into place and aligned easily. Fixing with hexagon headed screws is simple and fast

Colours

TRIMDEK is available in an attractive range of colours in COLORBOND® factory pre-painted steel and in unpainted ZINCALUME® aluminium/zinc alloy coated steel.

Standard COLORBOND® steel is available in a full range of contemporary colours suitable for all building projects. COLORBOND® Metallic finish steel provides superior aesthetic qualities, and COLORBOND® Ultra steel is intended for severe coastal or industrial environments.

| Masses | | | | |
|------------|-------------|------|-------|------|
| | BMT (mm) | kg/m | kg/m² | m²/t |
| ZINCALUME® | 0.42 | 3.26 | 4.28 | 234 |
| COLORBOND® | 0.42 | 3.32 | 4.35 | 230 |
| ZINCALUME® | 0.48 | 3.70 | 4.86 | 206 |
| COLORBOND® | 0.48 | 3.76 | 4.93 | 203 |

Material specifications

 ZINCALUME® aluminium/zinc alloy-coated steel complying with AS-1397—2001 G550, AZ150 (550MPa minimum yield stress, 150g/m² minimum coating mass);

or

 Stainless steel standard grade designation is AISI/ASTM Type 430; UNS No. S43000

Not available in metallic finishes as a standard item. Subject to enquiry.

The base metal thickness is 0.42 or 0.48mm.

The COLORBOND® pre-painted steel complies with AS/NZS2728:1997.

Lengths

Sheets are supplied custom cut.

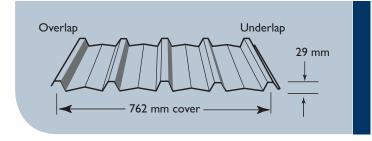
Tolerances

Length: + 0mm, - 15mm

Width: + 4mm, - 4mm

Walking on roofs

Generally, keep your weight evenly distributed over the soles of both feet to avoid concentrating your weight on either heels or toes. Always wear smooth soft-soled shoes; avoid ribbed soles that pick up and hold small stones, swarf and other objects.



Minimum roof pitch

Long lengths and a special anti-capillary groove in the side lap allows you to use LYSAGHT TRIMDEK on roof pitches as low as 2-degrees (1 in 30).

| Peak rainfall | Roof slope | | | | | | | | | | | |
|-----------------|--------------------|-----|-----|-----|------|-----|--|--|--|--|--|--|
| intensity mm/hr | ensity mm/hr I° 2° | | | | 7.5° | 10° | | | | | | |
| 100 | - | 220 | 257 | 320 | 382 | 439 | | | | | | |
| 150 | - | 146 | 172 | 214 | 255 | 293 | | | | | | |
| 200 | - | 110 | 129 | 160 | 191 | 220 | | | | | | |
| 250 | - | 88 | 103 | 128 | 163 | 176 | | | | | | |
| 300 | - | 73 | 86 | 107 | 127 | 146 | | | | | | |
| 400 | - | 55 | 64 | 80 | 96 | 110 | | | | | | |
| 500 | - | 44 | 51 | 64 | 76 | 88 | | | | | | |

Maximum roof lengths for drainage measured from ridge to qutter (m)

Penetrations will alter the flow of water on a roof. For assistance in design of roofs with penetrations, please seek advice from our information line.

Maximum Support Spacings

The maximum recommended support spacings are based on testing in accordance with AS1562.1-1992, AS4040.1-1992 and AS4040.2-1992.

Roof spans consider both resistance to wind pressure and light roof traffic (traffic arising from incidental maintenance). Wall spans consider resistance to wind pressure only.

The pressure considered is based on buildings up to 10m high in Region B, Terrain Category 3, M_s =0.85, M_i =1.0, M_t =1.0 with the following assumptions made:

Roofs:

 $C_{\rm pi}\!=\!+0.20,~C_{\rm pe}\!=\!-0.90,~K_{\rm i}\!=\!2.0$ for single + end spans, $K_{\rm i}\!=\!1.5$ for internal spans.

Walls:

 C_{ni} =+0.20, C_{ne} =-0.65, K_{i} =2.0 for single spans, K_{i} =1.5 for internal spans.

These spacings may vary by serviceability and strength limit states for particular projects.

Maximum support spacings (mm)

| Type of Span | BMT | |
|---|------|------|
| .,,,,,,,,,,,,,,,,,,,,,,,,,,,,,,,,,,,,,, | 0.42 | 0.48 |
| Roofs | | |
| Single Span | 1100 | 1600 |
| End Span | 1300 | 1850 |
| Internal Span | 1900 | 2600 |
| Unstiffened Overhang | 150 | 200 |
| Stiffened Overhang | 300 | 350 |
| Walls | | |
| Single Span | 2400 | 2700 |
| End Span | 3000 | 3000 |
| Internal Span | 3000 | 3000 |
| Overhang | 150 | 200 |

- For roofs: the data is based on foot-traffic loading.
- \bullet For walls: the data is based on pressures (see wind pressures table).
- Table data is based on supports of Imm BMT.



LYSAGHT TRIMDEK®: Limit State wind pressure capacities (kPa)

| Span | Limit | | | | | Span (r | mm) | | | |
|---------------|----------------|-------|-------|------|------|---------|------|------|------|------|
| Туре | State | 600 | 900 | 1200 | 1500 | 1800 | 2100 | 2400 | 2700 | 3000 |
| Base metal th | ickness 0.42mm | | | | | | | | | |
| | Serviceability | 4.98 | 3.91 | 2.83 | 1.87 | 1.16 | 0.75 | 0.53 | | |
| SINGLE | Strength | 10.25 | 8.35 | 6.45 | 4.75 | 3.60 | 3.00 | 2.75 | | |
| | Serviceability | 4.18 | 3.63 | 3.08 | 2.55 | 2.06 | 1.62 | 1.22 | 0.85 | 0.50 |
| END | Strength | 6.35 | 5.85 | 5.30 | 4.80 | 4.30 | 3.80 | 3.25 | 2.75 | 2.25 |
| | Serviceability | 5.05 | 4.18 | 3.42 | 2.83 | 2.36 | 1.94 | 1.56 | 1.23 | 0.97 |
| INTERNAL | Strength | 9.50 | 7.95 | 6.55 | 5.25 | 4.30 | 3.65 | 3.30 | 3.05 | 2.85 |
| Base metal th | ickness 0.48mm | | | | | | | | | |
| | Serviceability | 7.27 | 5.06 | 3.34 | 2.06 | 1.15 | 0.71 | 0.50 | 0.42 | |
| SINGLE | Strength | 12.00 | 11.60 | 9.60 | 7.75 | 6.10 | 4.75 | 3.60 | 2.65 | |
| | Serviceability | 6.29 | 5.13 | 3.96 | 2.93 | 2.13 | 1.54 | 1.12 | 0.82 | 0.58 |
| END | Strength | 9.40 | 8.00 | 6.55 | 5.30 | 4.35 | 3.65 | 3.25 | 2.95 | 2.75 |
| | Serviceability | 7.37 | 5.96 | 4.66 | 3.54 | 2.72 | 2.22 | 1.92 | 1.64 | 1.38 |
| INTERNAL | Strength | 9.90 | 8.55 | 7.35 | 6.25 | 5.40 | 4.75 | 4.30 | 3.85 | 3.45 |

Supports must be not less than 1.0mm BMT

Limit states wind pressures

LYSAGHT TRIMDEK offers the full benefits of the latest methods for modelling wind pressures. The wind pressure capacity table is determined by full scale tests conducted at BlueScope Lysaght's NATA-registered testing laboratory, using the direct pressure-testing rig.

Testing was conducted in accordance with AS 1562.1—1992 Design and installation of sheet roof and wall cladding—Metal, and AS 4040.2—2002 Resistance to Wind Pressure for Non-cyclonic Regions.

The pressure capacities for serviceability are based on a deflection limit of (span/120) + (maximum fastener pitch/30).

The pressure capacities for strength have been determined by testing the cladding to failure (ultimate capacity). These pressures are applicable when the cladding is fixed to a minimum of 1.0mm, G550 steel.

For material less than 1.0mm thick, seek advice from our information line.

Adverse conditions

If this product is to be used in marine, severe industrial, or unusually corrosive environments, ask for advice from our information line.

Metal & timber compatibility

Lead, copper, bare steel and green or some chemically-treated timbers are not compatible with this product; thus don't allow any contact of the product with those materials, nor discharge of rainwater from them onto the product. If there are doubts about the compatibility of products being used, ask for advice from our information line.

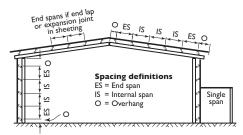
Maintenance

Optimum product life will be achieved if all external surfaces are washed regularly. Areas not cleaned by natural rainfall (such as the tops of walls sheltered by eaves) should be washed down every six months.

Saftey, storage and handling

Handling Safety - LYSAGHT product may be sharp and heavy. It is recommended that heavy-duty cut resistant gloves and appropriate manual handling techniques or a lifting plan be used when handling material

Keep the product dry and clear of the ground. If stacked or bundled product becomes wet, separate it, wipe it with a clean cloth to dry thoroughly.



Handle materials carefully to avoid damage: don't drag materials over rough surfaces or each other; don't drag tools over material; protect from swarf.

Cutting

For cutting thin metal on site, we recommend a circular saw with a metalcutting blade because it produces fewer damaging hot metal particles and leaves less resultant burr than a carborundum disc.

Cut materials over the ground and not over other materials.

Sweep all metallic swarf and other debris from roof areas and gutters at the end of each day and at the completion of the installation. Failure to do so can lead to surface staining when the metal particles rust.

Sealed joints


For sealed joints use screws or rivets and neutral-cure silicone sealant branded as suitable for use with galvanised or ZINCALUME® steel.

Non-cyclonic areas

The information in this brochure is suitable for use only in areas where a tropical cyclone is unlikely to occur as defined in AS 1170.2—2002.

For information on the use of LYSAGHT products in cyclonic conditions, refer to the Design Capacities for Cyclonic Areas brochure (formerly Cyclonic Area Design Manual) which is available by ringing Steel Direct on 1800 641 417 or on our website: www.lysaght.com.





The Perfect finishing touch

LYSAGHT rainwater goods

Whether you're renovating a classic Australian house or searching for a distinctive look for a new home, add the perfect finishing touch to your TRIMDEK roof with our extensive range of rainwater goods. LYSAGHT rainwater goods provide the perfect finishing touch.

Our rainwater goods are manufactured from ZINCALUME® steel with COLORBOND® prepainted steel available, so they'll stand up to years of the harshest Australian climate.

The choice of colours and styles is extensive, covering everything you could need from gutters and downpipes, to fascia, flashings and cappings, as well as fasteners and fixing clips.

Gutters and downpipes

We manufacture the perfect guttering system for your home, whatever the style. You can choose from QUAD, TRIMLINE®, SHEERLINE®, EMLINE® gutters or a number of other designs.

All designs can be complemented with our complete range of square and round downpipes and rainwater accessories.

To ensure quick and easy installation there is also a full range of matching fixing clips.

Fascia

LYSAGHT NOVALINE® fascia is attractive and easy to install. It is strong, lightweight and can be used as a complete system. Special clips are also available to fix QUAD and TRIMLINE® gutters to the fascia.

Flashings and cappings

We supply flashings and cappings standard or custom made. The finish can be plain ZINCALUME® steel or COLORBOND® steel.

Mix and match

The wide choice of ${\tt COLORBOND}^{\otimes}$ steel colours and LYSAGHT profiles allows you to mix and match with ease.

One call gets it all

We provide everything you need, with one phone call, one order and no running around. So for your next project, it makes sense to insist on steel sheeting and rainwater goods from BlueScope Lysaght.

Why you should always insist on LYSAGHT

When you specify LYSAGHT products you have the added advantage of dealing with a company whose expertise and experience with steel stretches back for well over a century. A company with a reputation for consistently producing top quality products.

Our products are backed by a performance warranty for up to 25 years. The BlueScope Lysaght warranty guarantees in writing that your products will perform exactly to specifications when installed in accordance with our recommendations.



Installation

Fasteners without Insulation

| Si | Fix to Steel ngle & lapped steel thickness ≥0.55 up to 1.0mm BMT | Fix to Steel Single thickness steel ≥1.0mm BMT up to 3.0mm BMT | Fix to Steel Total lapped thickness of ≥1.0mm BMT up to 3.8mm BMT | Fix to Timber Hardwood | Fix to Timber Softwood |
|--------------|---|--|---|--|---|
| Crest Fixe | ed RoofZips M6-11x50 | 12-14x45, Metal Teks HG, HH or AutoTeks M5.5-14x50 | 12-14x45, Metal Teks HG, HH or AutoTeks M5.5-14x50 | 12-11x65, Type 17 HG, HH | 12-11x65, Type 17 HG, HH or RoofZips M6-11x65 |
| Pan Fixed | 10-16x16, Metal Teks, HH or M5-16x25 Designer Head or RoofZips M6-11x25 | 10-16x16, Metal Teks, HH or M5-16x25 Designer Head | 10-16x16, Metal Teks, HH | 10-12x25, Type 17, HH M5-16x25 Designer Head or 12-11x25, Type 17, HH | 10-12x30, Type 17, HH 12-11x25, Type 17, HH M5-16x25 Designer Head or RoofZips M6-11x25 |

Side laps (If required)10-16x16, Metal Teks, HH or Roof Zips M6-11x25 or M5-16x25 Designer Head or Sealed blind rivet ø4.8mm aluminium

Notes: 1] For other steel thicknesses not specified please seek advice from screw manufacturer.

- 2] Values given are: gauge/threads per inch/ lengths (mm). HH = Hex. Head, WH = Wafer Head, HG = Hi-Grip
- 3] Care is required during installation to prevent stripping of thin material. (Single ply.)
- 4] Screw specification as above or equivalent fastener.
- 5] All screws with EPDM sealing washer.

Sheet coverage

| Width of wall (m) | 3 | 4 | 5 | 6 | 7 | 8 | 9 | 10 | 11 | 12 | 13 | 14 | 15 | 16 | 17 | 18 | 19 | 20 | 30 | 40 | 50 |
|-------------------|---|---|---|---|----|----|----|----|----|----|----|----|----|----|----|----|----|----|----|----|----|
| Number of sheets | 4 | 6 | 7 | 8 | 10 | 11 | 12 | 14 | 15 | 16 | 18 | 19 | 20 | 21 | 23 | 24 | 25 | 27 | 40 | 53 | 66 |

Fastening sheets to supports

TRIMDEK profile is pierce-fixed to timber or steel supports. This means that fastener screws pass through the sheeting.

You can place screws for LYSAGHT TRIMDEK through the crests or in the pans. To maximise watertightness, always place roof screws through the crests.

For walling, you may use either crest- or pan-fixing.

Always drive the screws perpendicular to the sheeting, and in the centre of the corrugation or rib. Don't place fasteners less than 25mm from the ends of sheets.

Side-laps

The edge of TRIMDEK with the anti-capillary groove is always the underlap (see figures on this page). It is generally considered good practice to use fasteners along side-laps however, when cladding is supported as indicated in Maximum support spacings, side-lap fasteners are not usually needed for strength.



Fasteners must be positioned 25mm or more from end of sheet.

End lapping

End-laps are not usually necessary because TRIMDEK is available in long lengths.

If you want end-laps, seek advice from our information line on the sequence of laying and the amount of overlap.



Ends of sheets

It is usual to allow roof sheets to overlap into gutters by about 50mm. If the roof pitch is less than 25° or extreme weather is expected, the pans of sheets should be turned-down at lower ends, and turned-up at upper ends by about 80°.

Lay sheets toward prevailing weather


It is much easier and safer to turn sheets on the ground than up on the roof.

Before lifting sheets on to the roof, check that they are the correct way up and the overlapping side is towards the edge of the roof from which installation will start.

Place bundles of sheets over or near firm supports, not at mid span of roof members.

Sheet-ends on low slopes

When TRIMDEK is laid on slopes of 5° degrees or less, cut back the corner of the under-sheet, at the downhill end of the sheet, to block capillary action.



Crest fixing for roofs or walls.



Pan fixing for walls only.





Product Descriptions

All descriptions, specifications, illustrations, drawings, data, dimensions and weights contained in this catalogue, all technical literature and websites containing information from BlueScope Lysaght are approximations only.

They are intended by BlueScope Lysaght to be a general description for information and identification purposes and do not create a sale by description. BlueScope Lysaght reserves the right at any time to:

- (a) supply Goods with such minor modifications from its drawings and specifications as it sees fit; and
- (b) alter specifications shown in its promotional literature to reflect changes made after the date of such publication.

Disclaimer, warranties and limitation of liability

This publication is intended to be an aid for all trades and professionals involved with specifying and installing LYSAGHT products and not to be a substitute for professional judgement.

Terms and conditions of sale available at local BlueScope Lysaght sales offices.

Except to the extent to which liability may not lawfully be excluded or limited, BlueScope Steel Limited will not be under or incur any liability to you for any direct or indirect loss or damage (including, without limitation, consequential loss or damage such as loss of profit or anticipated profit, loss of use, damage to goodwill and loss due to delay) however caused (including, without limitation, breach of contract, negligence and/or breach of statute), which you may suffer or incur in connection with this publication.

© Copyright BlueScope Steel Limited 9 May, 2011

Technical enquires: steeldirect@bluescopesteel.com or call 1800 641417

www.lysaght.com

Please check the latest information which is always available at www.lysaght.com

LYSAGHT®, TRIMDEK®, NOVALINE®, OGEE®, TRIMLINE®, SHEERLINE®, EMLINE®, COLORBOND® & ZINCALUME® are registered trademarks of BlueScope Steel Limited, ABN 16 000 011 058. RoofZips, AutoTeks, Designer Heads and Teks are registered trademarks of ITW Buildex. The LYSAGHT® range of products is exclusively made by BlueScope Steel Limited trading as BlueScope Lysaght. Printed by PM 2M05/11



